### **WELCOME**

# to Engaging Underrepresented Communities!

- Write your answers to the following questions on separate post it notes
  - PINK: What population(s) do you serve?
  - GREEN: What type of place(s) do you work?
  - BLUE: The challenges you're working on
  - ORANGE: What you hope to learn today





# Public Transportation Participation (PTP) Pilot Program

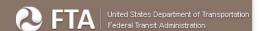
- Research to test and evaluate innovative public involvement tools and techniques
- 29 research projects over four years
- Each project focuses on specific place types, populations, planning issues
- □ Tools and techniques will:
  - Be replicable and transferable across the nation
  - Build equity by engaging underrepresented communities
  - Advance the state of the practice in public involvement
- DOT will create a searchable database of tools
   and techniques a public involvement "tackle box"





## Who is in the room?

- **■** Briefly state
  - Your name
  - Your organization
  - □ The city or region where you are from
- □ Scott will summarize our learning objectives



### **PTP Stations**

- □ Joseph Hacker, Delaware Valley Regional Planning Commission
  - □ "Dots and Dashes" board game
- Malcolm Carson, Legal Aid Foundation of Los Angeles
  - □ "Guide to Public Participation" workshop series
- Scott Giering, Howard Stein Hudson with Hunter College
  - "Expanding Activity Space: Engaging Low-Income Populations in the Visualization of Travel Behavior and Mobility Barriers"
- □ Sheila Holbrook-White, Texas Citizen Fund
  - "AAAIM (Austin Accessibility Assessment Improvement)" audit tool for persons with disabilities to assess bus stops

### **Dots & Dashes**

#### Transferability

All ages and abilities can play (public and/or technical stakeholders)

Simple set up, interactive conduct, useful output

Provides grounded input into planning priorities

#### **Equity Building**

Accessible to anyone, anyone can play – results from play are valid for all participants

#### Cost

CHEAP! Neither expensive nor elaborate.

Unique Creative Approach

Board game format encourages participant interaction, discussion






## **Project Summary**




- Distillation of the fiscally constrained, negotiated LRP process into a one hour board game
- Distinct visual branding easy to promote
- Reality-based costing, geography, choices
- Play encourages group education, negotiation, prioritization, interaction, and consensus-building
- All game materials available for download at dotsanddashes.org





# Legal Aid Foundation of Los Angeles Public Participation Workshop Series



Popular, Community
 Education about Public
 Participation in the
 Transportation Planning
 Process




# Legal Aid Foundation of Los Angeles

- Partnerships with local CBOs to create placespecific curriculum and workshop design
- Materials and presentations covering all aspects of the planning process
- Interactive exercises based on imminent planning issues

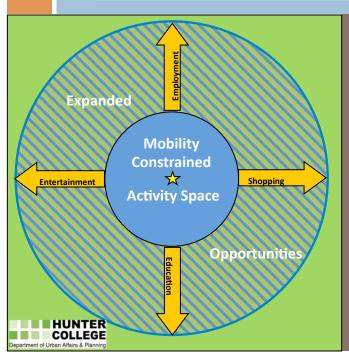


- Seamless transitions via CBOs to active engagement
- Take-home self-help materials (translated)



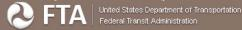
# **Expanding Activity Space:**

#### **Engaging Communities to Visualize Mobility Barriers**



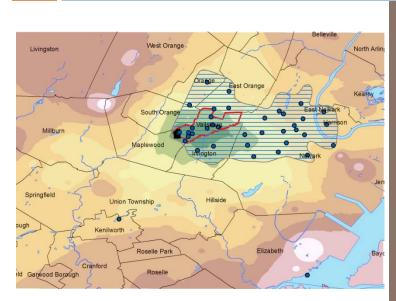
## ❖ Tool to help:

- ✓ Represent experiential data
- ✓ Understand travel behavior
- √ Visualize activity space
- ✓ Identify transportation barriers
  - ✓ Real & perceived
  - ✓ Temporal & physical
  - ✓ Cultural & eco<u>nomic</u>
- Understand the cost of constrained activity space
- ✓ Planners and community advocates identify ways to expand mobility



# **Expanding Activity Space:**


#### **Engaging Communities to Visualize Mobility Barriers**






#### Vailsburg Neighborhood:

- ✓ Part of the City of Newark
- ✓ Physically isolated from city
- √ Limited transit service
- Community Partner: UnitedVailsburg Services Organization
  - √ Community Development
  - √ Housing Development
  - ✓ Day Care
  - √ Community Organizing



# Austin Accessibility Assessment IMprovement AAAIM



# Austin Accessibility Assessment IMprovement Tools and Techniques



# Wrap up

- □ Debrief the Stations
  - What did you learn?
  - What was meaningful /useful for your work?
  - What questions did you come away with?
- Help Us Improve the State of the Practice
  - Where/how can FTA effectively distribute PTP tools and techniques?



## THANK YOU FOR COMING!

Please feel free to contact us!

- ☐ Joseph Hacker: <u>jhacker@dvrpc.org</u>
- □ Malcolm Carson: mcarson@lafla.org
- ☐ Scott Giering: scott@scottgiering.com
- □ Sheila Holbrook-White: <u>texascitizenfund@gmail.com</u>
- □ Joanne Waszczak: joanne.waszczak@dot.gov

